SKILL

## Skill represents a new concept of outdoor lighting fitting; a recessed/not-recessed luminaire for wall mounting. It concentrates all the advantages of a recessed fitting, but without requiring a recessed box in the wall. Due to this easy and user friendly method of installation, Skill is a unique LED luminaire, assuring high lighting performance and total absence of glare. The most modern electronic technology is contained in the thickness of only 3 cm and provides an excellent quality of light while saving energy. Skill is available as round, square and rectangular versions. Skill becomes a wall recessed fitting totally flush with the wall by using a special recessed box and the fixing kit.

## TECHNICAL DESCRIPTION Die-cast aluminium housing with high corrosion resistance. Toughened glass diffuser. Stainless steel A4 screws. Luminaire with double grommets. Silicone gaskets. Double powder paint. MINISKILL

# Luminaire supplied with 1,0m neoprene H05RN-F cable.

## SKILL AND SKILL 270 Luminaire with double cable entry and

#### SKILL BOLLARD Luminaire supplied neoprene H05RN-F cable and connector.

#### REGISTERED DESIGN

# PROTECTION CLASS IP65

# **ISOLATION CLASS** CLASS I SKILL CLASS II SKILL BOLLARD CLASS III M MINISKILL

MECHANICAL RESISTANCE IK 06 SKILL BOLLARD IK 07 MINISKILL VERTICAL IK 08



### **COLOURS SKILL**





**Aluminium Grey** 



.24 Anthracite Grey

### **COLOURS SKILL BOLLARD**



Aluminium Grey



.24 Anthracite Grey







# SIMES

### Miniskill round 115mm









LED MODULE **3000K** CRI90 551Im 4,7W (on request 2700K CRI90 507Im) (on request 4000K CRI80 735lm) 24Vdc PWM

Requires constant voltage 24Vdc remote power supply (page 522-523)

### Miniskill square 105mm







S.6250W

LED MODULE **3000K** CRI90 551Im 4,7W (on request 2700K CRI90 507lm) (on request 4000K CRI80 735lm) 24Vdc PWM

Requires constant voltage 24Vdc remote power supply (page 522-523)

Miniskill vertical 60mm







S.6230W

LED MODULE **3000K** CRI90 775lm 4W (on request 2700K CRI90 652lm) (on request 4000K CRI80 891lm) 24Vdc PWM

Requires constant voltage 24Vdc remote power supply (page 522-523)

# MINISKILL Flush recessed wall mounting

Miniskill becomes a wall recessed fitting totally flush with the wall by using the recessing box and the fixing kit.







S.6278

RECESSED BOX + FIXING KIT for MINISKILL ROUND (suitable for fair faced concrete applications)

(extractor tools included)







RECESSED BOX + FIXING KIT for MINISKILL SQUARE

(suitable for fair faced concrete applications) (extractor tools included)








RECESSED BOX + FIXING KIT for MINISKILL VERTICAL

(suitable for fair faced concrete applications) (extractor tools included)

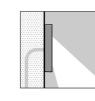


Skill becomes a wall recessed fitting totally flush with the wall by using the recessing box and the fixing kit.

#### Skill round 220mm







### S.6280W

LED MODULE 3000K CRI90 1050lm 8,9W (on request 2700K CRI90 997lm) (on request 4000K CRI80 1400lm) 220V-240Vac 50/60Hz

Phase-cut dimmer

Version with DALI 2 / PUSH power supply available on request with surcharge.





### S.6288

RECESSED BOX + FIXING KIT for SKILL ROUND (suitable for fair faced concrete applications)

(extractor tools included)

### Skill square 200mm







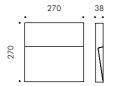
LED MODULE **3000K** CRI90 1050lm 8,9W (on request 2700K CRI90 997lm) (on request 4000K CRI80 1400lm) 220V-240Vac 50/60Hz

Phase-cut dimmer

Version with DALI 2 / PUSH power supply available on request with surcharge.

### Skill square 270mm





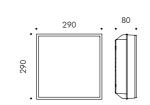


### S.6255W

LED MODULE **3000K** CRI90 2100lm 17,8W (on request 2700K CRI90 1995lm) (on request 4000K CRI80 2800lm) 220V-240Vac 50/60Hz

Dimmable DALI 2 / PUSH







S.6268

RECESSED BOX + FIXING KIT for SKILL SQUARE

(suitable for fair faced concrete applications) (extractor tools included)



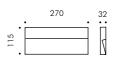


S.6257 RECESSED BOX + FIXING KIT for SKILL SQUARE 270mm

(suitable for fair faced concrete applications) (extractor tools included)

### Skill rectangular 270mm



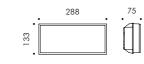




S.6240W

LED MODULE **3000K** CRI90 1313Im 11,1W (on request 2700K CRI90 1247Im) (on request 4000K CRI80 1751Im) 220V-240Vac 50/60Hz ON/OFF Not Dimmable








S.6247 RECESSED BOX + FIXING KIT for SKILL RECTANGULAR

(suitable for fair faced concrete applications) (extractor tools included)



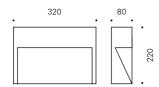
SIMES SKILL Bollard



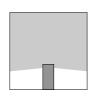


### S.6350W Single emission

LED MODULE **3000K** CRI90 1680Im 13,7W (on request 2700K CRI90 1596Im) (on request 4000K CRI80 1820Im) 220V-240Vac 50/60Hz ON/OFF Not Dimmable

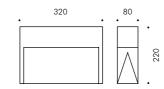






### S.6360W Double emission

LED MODULE **3000K** CRI90 3360Im 27,5W (on request 2700K CRI90 3192Im) (on request 4000K CRI80 3640Im) 220V-240Vac 50/60Hz ON/OFF Not Dimmable







S.6359

FLANGE FOR SKILL BOLLARD Flange to be anchored in concrete.

SIMES | 113