## SIMES


Flower

Tiltable Microprojector









## Flower

### Flower, micro spotlight with adjustable optics.

Flower is proposed in 2 sizes: Flower Ø25, extremely small, blends into the scene when installed; Flower Ø35, slightly larger, offers high lighting performance while maintaining minimal dimensions. Both versions are available with a narrow  $15^{\circ}$  fixed optic or with a  $45^{\circ}$  medium fixed optic. The clean design with no visible cable comes together with high visual comfort due to the rearward optics and the use of special filters that refine the beam.





## Flower Zoom

## Multi focal projector, which is able to control the beam angle with a simple rotational movement.

Flower ZOOM Ø60 and Ø75 differ from Flower Ø25 and Ø35 for the possibility of changing the beam angle even once installed. The transition from a concentrated SPOT 15° beam to a large FLOOD 45° thus takes place smoothly and gradually, offering maximum comfort. The modification takes place through a manual rotation of the front bezel.



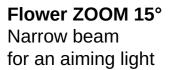
Ø 60



Ø 75

2 | SIMES | 3





Flower Zoom's Spot 15° ensures high cone precision of light characterized by an absolutely comfortable and glare-free distribution. The on-site zoom setting allows to shorten lighting design times because it allows to optimize the beam width according to the real impact of the subject in the scene. In the image you can see the light accent focused on the architectural element of the balcony.







Flower ZOOM 45° Wide beam for more diffused light

In Flood 45° mode, Flower Zoom succeeds to involve a very wide scene without defining a focal point but distributing the light extremely evenly on the surface. It is the ideal solution for illuminating large surfaces, urban contexts, green areas, trees and shrubs subject to change over time. The gradual adjustment that brings the beam from 15°- to 45°- and vice versa is always possible and takes place with a simple manual rotation of the front bezel. The image shows a more distributed illumination on the entire facade.



4 | SIMES | 5

Pole Ø 38 for Flower Ø 60 for Flower Zoom



#### **Flower** Wall

Ø 25





#### Flower ZOOM





Ø 75

# Variety in annlications

All the Flower family variants can be used for wall applications, on stake, as bollard, with arm and on pole. The great flexibility of the application lead to satisfy multiple design needs.

## **Flower** Stake Ø 25





#### Flower ZOOM



Flower Arm



Ø 35



6 SIMES SIMES | 7



## Flower on wall

Flower and Flower Zoom are designed to be placed in architectural and landscape exteriors.

The whole range in 4 versions is conceived to be installed on wall, on ground with a stake or directly to the pole. Thanks to their material finishes and natural colors, Flower and Flower Zoom disappear in any context, easily anchoring to facades, pergolas and gazebos. A camouflage of shapes and colors to enhance the scene with light, disappearing as a whole.







1 HIGH-POWER LED 3000K CRI90 202Im	h(m)	Ø(m)	E(lx
Rated luminaire luminous flux 160lm	1	0.25	1884
Rated input power 3,0W 24V DC	2	0.49	47
Computer-simulated photometrics	3	0.74	209
osmpator omiaiatoa priotomotrico	4	0.98	118
	5	1.23	75
S.1601W		26°	3000
1 HIGH-POWER LED <b>3000K</b> CRI90 202Im	h(m)	Ø(m)	E(lx
Rated luminaire luminous flux 143lm	1	0.45	58
Rated input power 3,0W 24V DC	2	0.91	145
Computer-simulated photometrics	3	1.36	65
Table	4	1.82	36
	5	2 27	2'

Color Temperature available on request with no surcharge: 2700K, 4000K

Beam lenses available on request with no surcharge: 63° Requires constant voltage remote power supply 24V DC



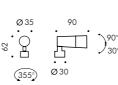
S.1608

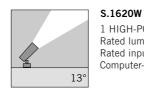
S.1600W

VISOR for FLOWER 25 Colour: black (cod .09)

#### FLOWER 35 Tiltable projector with fixed optic







38°

1 HIGH-POWER LED <b>3000K</b> CRI90 501Im	h(m)	Ø(m)	E(lx)
Rated luminaire luminous flux 343lm	1	0.23	3810
Rated input power 6,0W 24V DC	2	0.46	953
Computer-simulated photometrics	3	0.68	423
p p	4	0.91	238
	5	1.14	152
S.1621W		38°	3000K
1 HIGH-POWER LED <b>3000K</b> CRI90 501Im	h(m)	Ø(m)	E(lx)
Rated luminaire luminous flux 258Im	1	0.69	642
Rated input power 6,0W 24V DC	2	1.39	161
Computer-simulated photometrics	3	2.08	71
	4	2.77	40
	5	3.46	26

Color Temperature available on request with no surcharge: 2700K, 4000K

Beam lenses available on request with no surcharge: 24°

Requires constant voltage remote power supply 24V DC



S.1628

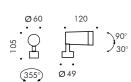
VISOR for FLOWER 35 Colour: black (cod .09)

8 SIMES SIMES # 9

#### FLOWER ZOOM 60

Tiltable projector with adjustable optic







#### S.1650W

1 HIGH-POWER LED **3000K** CRI90 860Im Rated luminaire luminous flux 630Im Rated input power 10W **24V DC** Computer-simulated photometrics

Color Temperature available on request with no surcharge: 2700K, 4000K

Requires constant voltage remote power supply 24V DC

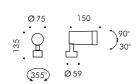


VISOR for FLOWER ZOOM 60 Colour: black (cod .09)

#### FLOWER ZOOM 75

Tiltable projector with adjustable optic







#### S.1660W

1 HIGH-POWER LED **3000K** CRI90 1293Im Rated luminaire luminous flux 945Im Rated input power 14,3W 220V-240V AC 50/60Hz Non Dimmerabile Computer-simulated photometrics

Color Temperature available on request with no surcharge: 2700K, 4000K



VISOR for FLOWER ZOOM 75 Colour: black (cod .09)

#### Colors

Dark green

Burnished bronze

Anthracite grey

#### IP protection

IP66

#### **Insulation class**

CLASS III 🕸

CLASS I (4) FLOWER ZOOM 75

#### Mechanical resistance

IK 07



Ø 38

## Flower on pole

Micro spotlights in four sizes for pole application

Flower and Flower ZOOM pole attached are flexible and innovative lighting solutions to light up green areas, bushed and walkways.

#### POLE Ø38 FOR FLOWER

#### S.2805

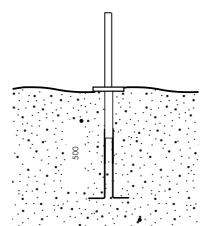
Ø 38 mm CYLINDRICAL POLE Pole total height 3000mm

FLOWER 25 and FLOWER 35 can be installed directly on poles with diameter from Ø38mm to Ø60mm.





Ø 35

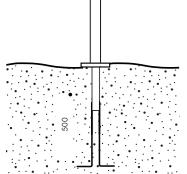


#### FLANGE FOR POLE Ø38

#### S.2806

PLANTED ROOT FOR S.2805

Pole total height 1000mm To be buried for 500mm Ø 60 POLE Ø60 FOR FLOWER ZOOM S.2807 Ø 60 mm CYLINDRICAL POLE Pole total height 3500mm Flower ZOOM can be installed on poles Ø60/76mm using the pole adaptors. Code S.1657 for Flower ZOOM 60 mm Code S.1667 for Flower ZOOM 75 mm S.1657 FLANGE FOR POLE Ø60/76mm INSTALLATION Flange in die-cast aluminium for FLOWER ZOOM 60 Colour: black (cod .09) S.1667 FLANGE FOR POLE Ø60/76mm INSTALLATION Flange in die-cast aluminium for FLOWER ZOOM 75 Colour: black (cod .09)



#### ROOT FOR POLE Ø60

#### S.2808

**PLANTED ROOT** AS ACCESSORY Pole total height 1000mm To be buried for 500mm



## Flower on stake

### A simple solution for garden installation

The stake version is very easy to install: it is possible to apply Flower directly into the green, to light up the surrounding area.





1609

**STAKE for FLOWER 25 and FLOWER 35** in polypropylene for temporary applications.

FLOWER 25 and FLOWER 35 can be installed on the stake S.1609 for the ground application.



#### STAKE FOR FLOWER ZOOM



S.1659

STAKE for FLOWER ZOOM 60 and FLOWER ZOOM 75 in polypropylene for temporary applications.

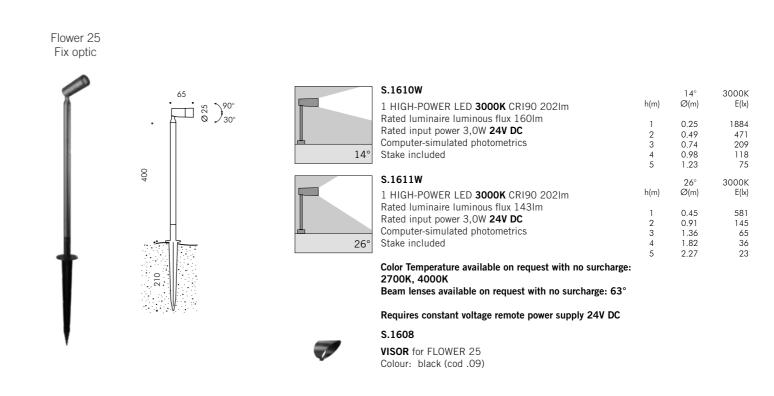
FLOWER ZOOM 60 and FLOWER ZOOM 75 can be installed on the stake S.1659 for the ground application.



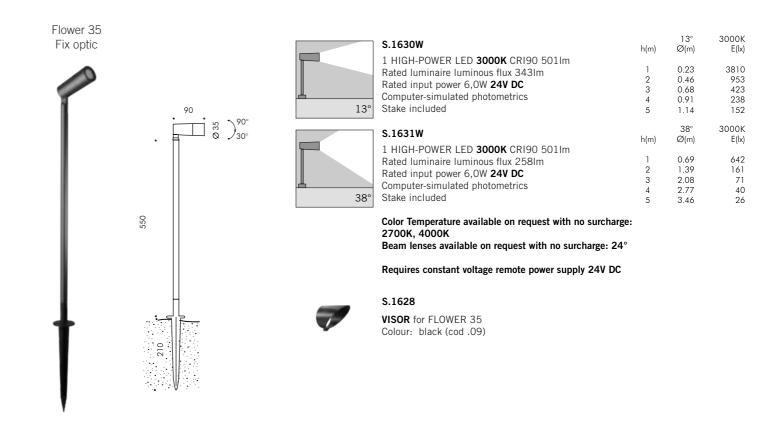




#### FLOWER 25 BOLLARD INCLUDING STAKE



#### FLOWER 35 BOLLARD INCLUDING STAKE





#### FLOWER ZOOM 60 ARM (Bollard version with stake accessory)

Flower ZOOM 60 with adjustable optic



#### S.1655W

1 HIGH-POWER LED **3000K** CRI90 860Im Rated luminaire luminous flux 630Im Rated input power 10W **24V DC** Computer-simulated photometrics

Color Temperature available on request with no surcharge: 2700K, 4000K

Requires constant voltage remote power supply 24V DC

#### S.1658

**VISOR** for FLOWER ZOOM 60 Colour: black (cod .09)

#### S.1659

STAKE for FLOWER ZOOM 60 and FLOWER ZOOM 75

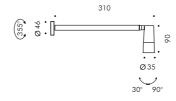
in polypropylene for temporary applications.

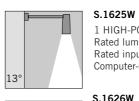


#### FLOWER 35 WITH ARM

Tiltable projector with fixed optic







	13	30000
h(m)	Ø(m)	E(lx)
1	0.23	3810
2	0.46	953
3	0.68	423
4	0.91	238
5	1.14	152
	38°	3000K
h(m)	Ø(m)	E(lx)
1	0.69	642
2	1.39	161
3	2.08	71
4	2.77	40
5	3.46	26
	1 2 3 4 5 h(m)	1 0.23 2 0.46 3 0.68 4 0.91 5 1.14 38° h(m) Ø(m) 1 0.69 2 1.39 3 2.08 4 2.77

Color Temperature available on request with no surcharge: 2700K, 4000K Beam lenses available on request with no surcharge: 24°

Requires constant voltage remote power supply 24V DC



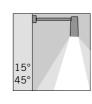
#### S.1628

VISOR for FLOWER ZOOM 35 Colour: black (cod .09)

#### FLOWER 60 ZOOM WITH ARM

Tiltable projector with adjustable optic





1 HIGH-POWER LED **3000K** CRI90 860Im Rated luminaire luminous flux 630lm Rated input power 10W 24V DC Computer-simulated photometrics

Color Temperature available on request with no surcharge: 2700K, 4000K

Requires constant voltage remote power supply 24V DC





#### S.1658

VISOR for FLOWER ZOOM 60 Colour: black (cod .09)

Flower with arm Thin, elegant end invisible in facade Designed specifically for facade lighting of signs, architectural elements, vertical gardens, Flower and Flower ZOOM with arm meet specific design needs with well-defined light effects with narrow and medium beam (Flower 35) or modular beam (Flower ZOOM 60). Both Flower and Flower Zoom can also be anchored to the floor and be used as a thin

24 | SIMES





### SIMES